GOLD RESIDENCES

GOLD RESIDENCES

A rich and timeless landmark, that will provide a modern, opulent and bespoke lifestyle, fully integrated in a world-class mixed-used development that is situated in a very prime location

A MASTERFULLY CRAFTED WORLD-CLASS DEVELOPMENT

- MODERN AND IMPRESSIVE FAÇADE DESIGNED BY ASYA DESIGN, AN ARCHITECTURAL FIRM THAT IS RANKED #5 IN THE PHILIPPINES AND #38 IN THE WORLD
- HOTEL-LIKE LOBBIES BY MICHAEL FIEBRICH DESIGN (MFD), A SG BASED ARCHITECTURE AND DESIGN FIRM SPECIALIZING IN LUXURY HOTELS
- URBAN DESIGN AND LANDSCAPE BY ADRIAN L. NORMAN LIMITED (ALN) A HK BASED DESIGN FIRM SPECIALIZING IN LANDSCAPE ARCHITECTURE AND MASTER-PLANNING
- LUXURIOUS SERVICE CARE OF OUR PROFESSIONAL PROPERTY MANAGEMENT GROUP

FULLY INTEGRATED IN A MIXED-USE DEVELOPMENT

A MIXED-USE DEVELOPMENT INCORPORATING RESIDENTIAL, COMMERCIAL AND OFFICE

STREETSCAPE THAT PROMOTES WALKABILITY AND SUBTERRANEAN PARKING THAT PROTECTS DURING CHANGES IN CLIMATE A PRIME LOCATION THAT PROVIDES LOCAL AND GLOBAL CONNECTIVITY

- A CROSS-ROAD TO KEY PLACES

- ACROSS THE AIRPORT

- NEAR TRANSPORT INFRASTRUCTURES AN INVESTMENT AS PRECIOUS AS GOLD

NAIA EXPANSION PROJECT

THE POSITIVE OUTLOOK IN TOURISM OMDUSTRY

IMPRESSIVE TRACK RECORD

Architectural Design

ASYA EXPERTISE - NEWS ABOUT - COM

#32 WORLD

ASYA Design is an Architectural firm that is ranked #5 in the Philippines and #32 in the world. ASYA Design provides innovative architecture by infusing green solution and delivering a well curated experience from the developer up to its end users. Their portfolio features some of the most notable clientele in the country and abroad.



Design Story

The concept draws inspiration from modern architecture, perfectly carried out through a functionalist approach where residents' enjoyment of urban living conventions are placed as top priority.

The interesting interplay of the façade is achieved by utilizing three main hues – light gray, dark gray, and white which projects the illusion of depth.

Texture is also achieved by a fine balance of glass and metal balconies.



FOR TRAINING PURPOSES ONLY AND INTERNALUSE. NOT FOR PUBLIC DISTRIBUTION. DESIGN INSPIRATION ONLY. NOT ACTUAL RENDER.

I

Interior Designer

MICHAEL FIEBRICH DESIGN

THE WORK THE STUDIO PRESS AND AWARD



Interior design that captures light, color and texture is the language of Singapore-based Michael Fiebrich Design, a full-service interior architectural firm that has designed some of the world's iconic properties and serves renowned clients.

Backed by 25 years of experience in Asia, Australia, Europe and the Middle East, MFD has reaped awards in hotel, restaurant, and residential design.









Derived from a more literal translation of the form and qualities of raw gold, this design concept takes on a glamorous feel with a very artistic approach.

Art, as the signature element of this scheme, combines timeless glamour with strong visual impact.

The overall space features dramatic installations and organic-shaped rock-inspired elements, making every detail rich and substantial.

The scheme is layered with black and gold tones creating a striking, high-contrast impression.







Reception Lobby

FOR TRAINING PURPOSES ONLY AND INTERNAL USE. NOT FOR PUBLIC DISTRIBUTION DESIGN INSPIRATION ONLY. NOT ACTUAL RENDER.

Function Room

FOR TRAINING PURPOSES ONLY AND INTERNAL USE. NOT FOR PUBLIC DISTRIBUTION DESIGN INSPIRATION ONLY. NOT ACTUAL RENDER.

Fitness Center

GOLD

FOR TRAINING PURPOSES ONLY AND INTERNAL USE. NOT FOR PUBLIC DISTRIBUTION DESIGN INSPIRATION ONLY. NOT ACTUAL RENDER.

STUDIO LOCKERS 0

Landscape Architect



ABOUT PROJECTS PEOPLE CONTA



Multi-awarded Adrian L. Norman of Hong Kong-based Adrian L. Norman Limited, specializes in Landscape Architecture, Urban Design and Master-Planning.

With 20 years experience with multinational businesses in Hong Kong, China, South East Asia, India and the Middle East, ALN highlights the harmony between the natural and the urban environment, with expansive nature flowing into the aesthetics of the interiors.





Landscape Story

The landscape is formed in a curvilinear arrangement as a counterpoint to the architecture.

Water is used extensively in the form of cascading and reflective elements.

The landscape ensures various passive and active experiences creating intimate and secluded areas and vibrant communal areas.



Professional Estate Management Team

Tasked to take care of your investment, making sure that this will appreciate through time and last for generations.



- Quality Customer Service
- Stringent Safety and Security
- First Rate Facility Management
 - Spotless Cleanliness
 - Transparent Transaction



Professional Estate Management Team

•

•

0

0

O



Hassle Free Property Investment through professional Tenancy Management and Leasing Services

- Property Listing
- Unit viewing arrangements
- Negotiation of lease terms
- Preparation of lease contract
- Tenant Move in assistance
- Property Inventory Monitoring
 - Tenant Move out assistance



FOR TRAINING PURPOSES ONLY AND INTERNAL USE. NOT FOR PUBLIC DISTRIBUTION

Tasked to take care of your investment, making sure that this will appreciate through time and last for generations.

Fully-integrated in a Premium Mixed-Use Development

Future Development

Phase 1

Located inside Gold City, a 11.6 HA master-planned community.

"Best Township Development"- 2019 Dot Property Southeast Asia Awards.


A more dynamic, efficient and safe way of living.

FOR TRAINING PURPOSES ONLY AND INTERNAL USE. NOT FOR PUBLIC DISTRIBUTION -- DESIGN INSPIRATION ONLY. NOT ACTUAL RENDER.

Inter-connectivity Between Towers








FOR TRAINING PURPOSES ONLY AND INTERNAL USE. NOT FOR PUBLIC DISTRIBUTION DESIGN INSPIRATION ONLY. NOT ACTUAL RENDE

A Prime Location that Provides Local and Global Connectivity





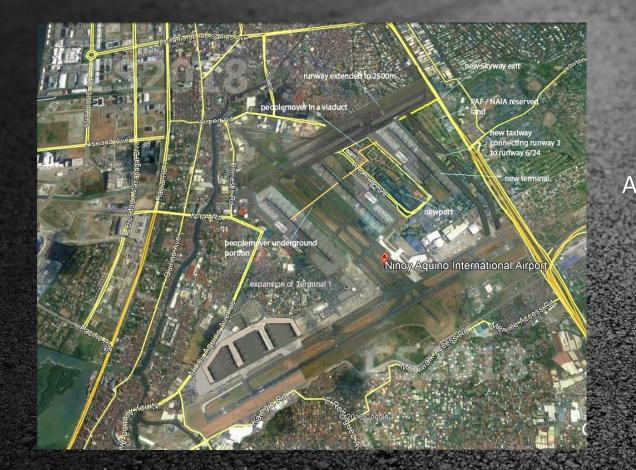


A Cross-Road

to Key Places

Near Transport Infrastructures

A Prime Location that Provides Local and Global Connectivity Top shot of NAIAX as main visual)

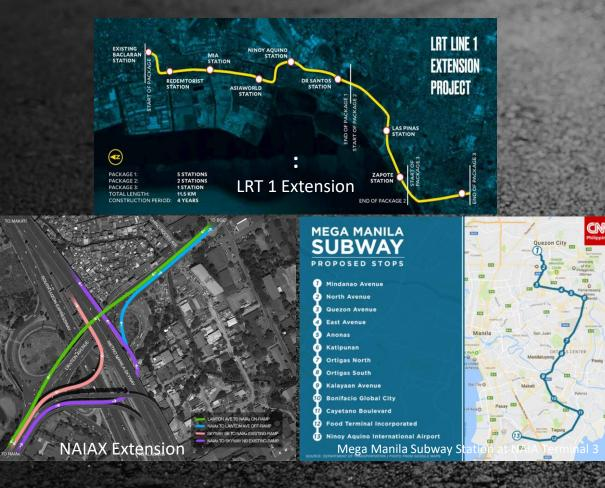


A Cross-Road to Key Places

Local Connectivity

A cross-road to major highways and arterial roads that connect to various key places of interest. Major CBDs Shopping Centers Entertainment Centers Leisure Centers Dining Establishments Tourists Destinations

A Prime Location that Provides Local and Global Connectivity



Near Transport Infrastructures

LRT 1 Extension- From 500K to 800K passengers a day Mega Manila Subway- 1.5M passengers a day NAIAX- Connects the Metro Manila Skyway to the NAIA and Entertainment City

A Prime Location that Provides Local and Global Connectivity

Across the Airport

Global Connectivity

Across NAIA Terminal 1 A short distance away from Terminals 2, 3 and 4 Lessens road-to-air travel time

Refer to Gold Ph 1 Flights to various countries



- The NAIA Expansion Project will continue and will increase passenger capacity.
- The Positive Outlook in the Tourism Industry.
- Impressive Track Record



The NAIA Expansion Project will increase passenger capacity

Phase 1 will improve NAIA's capacity from 31M passengers per year to 47M.
Phase 2 will double the capacity of Terminal 2 to 21M and Terminal 3 to 24M.
Phase 3 will increase NAIA's total capacity from 58M passengers per year to 65M.



The Positive Outlook in the Tourism Industry

Government appropriates budget toDOT-accredited Tourism EnterprisesContinued Foreign Investor Confidence



The Positive Outlook in the Tourism Industry

The Philippines is 8th among the most favorite countries in the world at the annual Condé Nast Traveler awards outranking popular destinations such as Italy and Japan.

The country was named in the New York-based luxury and travel magazine's Top 20 Countries in the World by around 600,000 readers who registered for the 2019 survey.



Impressive Track-Record

- 99% of Gold Residences was sold out in less than a month.
- 2,450 units worth P17.5B
- Compounded Annual Growth Rate (CAGR) of 8%.
 "Best Township Development"- 2019 Dot
 Property Southeast Asia Awards

Location



Landmark	Distance
NAIA Terminal 1 / 2 / 3/ 4	±338.5m - ±2.3km
Parañaque Integrated Transport Terminal	■ ±2.4km
NAIA Expressway	■ ±4.9km
CBD	
Bay Area CDB	 ±3.8km
Makati CBD	±6.4km
SCHOOL	
Singapore School Manila	 ±2.5km
PATTS College of Aeronautics	■ ±5.4km
St. Scholastica's College	■ ±6.2km
College of St. Benilde	■ ±6.3km
De La Salle University	 ±6.3km
Olivarez General Hospital	 ±3.3km
San Juan De Dios Medical Center	±5.6km
Makati Medical Center	±6.0km
CHURCH	
St. Joseph Church (Bamboo Organ)	±3.6km
Baclaran Church	• ±4.3km
Shrine of Jesus, The Way, The Truth and the Life	 ±5.5km

Development Details

- Estate Property Management
- Water Catchment System
- 24-Hour Security System
- Subterranean Electrical Wires



Project Details

No of Residential Towers: 5 Towers No of Residential Floors: 15 Floors Average Units per Floor: 55 units Total Number of Residential Units:

Tower	No. Of Unit	S
Tower D	855 units	
Tower E	935 units	
Tower F	1,038 units	
Tower G	698 units	Sec. St.
Tower H	796 units	
Total Number Per Unit Type:		
Unit Type		No. Of Units
Studio	3	27 units
1 Bedroom		1,752 units
1 Bedroom with balcony		2,173 units
1 Bedroom End Unit with Balcony		268 units
1 Bedroom with Den and Balcony		14 units

2 Bedroom End Unit with Balcony 74 units Total Number of Parking Spaces: 764 slots Project Completion Date: July 2026 Developer: Summerspring Development Corp.

14 units

2 Bedroom



Building Features

- Luxurious Hotel-Like Lobbies
- High-grade finishes
- Bespoke furniture
- 4 Passenger Elevators and 1 Service Elevator per Tower
- Mail Room
- CCTV System

FOR TRAINING PURPOSES ONLY AND INTERNAL USE. NOT FOR PUBLIC DISTRIBUTION. DESIGN INSPIRATION ONLY. NOT ACTUAL RENDER.

Π

Π

Π

Π

(alters)




- Adult Pool
- Kid's Wadding Pool
- Kid's PLAYce
- Fitness Center
- Central Parks
- Enclaved Gardens
- Jogging Path
- Fitness Center
- Yoga Studio
- Social Halls
- Social Lounge

FOR TRAINING PURPOSES ONLY AND INTERNAL USE. NOT FOR PUBLIC DISTRIBUTION - DESIGN INSPIRATION ONLY. NOT ACTUAL RENDER.



Unit Layout






1 BEDROOM UNIT

ROOM DESCRIPTION	FLOOR AREA	
	Square Meters (m ²)	Square Feet (ft ^a)
Bedroom Area	10.46	112.62
Living/Dining Area	9.69	104.28
Toilet and Bath	3.44	37.00
Kitchen	4.31	46.42
TOTAL	27.90	300.31

FOR TRAINING PURPOSES ONLY AND INTERNAL USE. NOT FOR PUBLIC DISTRIBUTION DESIGN INSPIRATION ONLY. NOT ACTUAL RENDER.

alex alex

Unit Layout



1 BEDROOM UNIT W/ BALCONY Area = 27.90 sqm.

1 BEDROOM UNIT WITH BALCONY

ROOM DESCRIPTION	FLOOR AREA	
	Square Meters (m²)	Square Feet (ft²)
Bedroom Area	7.36	79.25
Living/Dining Area	9.38	100.94
Toilet and Bath	3.44	37.00
Kitchen	4.31	46.42
Balcony	3.41	36.70
TOTAL	27.90	263.61



FOR TRAINING PURPOSES ONLY AND INTERNAL USE. NOT FOR PUBLIC DISTRIBUTION

DESIGN INSPIRATION ONLY. NOT ACTUAL RENDER.

-

FLOOR FINISHES Homogenous tiles

WALL FINISHES Cement smooth semi-gloss paint finish with painted wood baseboard

CEILING FINISHES Off-form skim coat, painted finish ceiling



KITCHEN

- Granite counter top with base and overhead cabinets
- Cooktop and Rangehood
- 7kg Front Load Washing Machine
- Grease Trap



TOILET AND BATH

- Floor to ceiling tiles at
- Laminated flush door with non-key lever type
- Tank type water closet with accessories
- Vanity counter and facial mirror

Shower Set

FOR TRAINING PURPOSES ONLY AND INTERNAL USE. NOT FOR PUBLIC DISTRIBUTION DESIGN INSPIRATION ONLY. NOT ACTUAL RENDER.

DINING AND LIVING AREA

- Base paint
- 3 lower sockets
- Open space across 3 lower sockets

FOR TRAINING PURPOSES ONLY AND INTERNAL USE. NOT FOR PUBLIC DISTRIBUTION DESIGN INSPIRATION ONLY. NOT ACTUAL RENDER.

SALLA

BEDROOM

- 1 BR Unit Wood laminated sliding door
- 2 BR Unit Laminated flush door, wood laminated sliding door

BALCONY

- Concrete wall
- Steel railing with powder coating

FOR TRAINING PURPOSES ONLY AND INTERNAL USE. NOT FOR PUBLIC DISTRIBUTION DESIGN INSPIRATION ONLY. NOT ACTUAL RENDER.

88888

Launch Price and Payment Terms

STANDARD PAYMENT TERM

Scheme	Particulars	TLP Discount
Spot Cash	100% 30 days after Reservation	5.0%
Deferred Cash	100% payable in 68 mos.	1.0%
Spot DP	10% Spot payment, 90% payable in 68 mos.	1.0%
	20% Spot payment, 80% payable in 68 mos.	2.0%
	50% Spot payment, 50% payable in 68 mos.	2.5%
Spread DP	15% payable in 68 mos., 85% Lumpsum or Bank Financing	の設定の高級
	20% payable in mos., 80% Lumpsum or Bank Financing	同時に対応
Easy Payment Scheme	10% Spot payment, 10% payable in 67 mos, 80% Lumpsum/ Bank	0.3%
	20% Spot payment, 10% payable in 67 mos, 70% Lumpsum/ Bank	0.5%

SAMPLE COMPUTATION

12% over 68 months, 88% Lumpsum or Bank Financing	
TLP	7,516,015
ТСР	8,906,478
RF	25,000
MA	15,350
n na kan kan se dalam kan sub danan panan panan kan sub bula dalam kan sub sa kan sub panan sub sa sa kan sub Na tana sa sub sub sa kan sub sa sa kan sub	

PROMO PAYMENT TERM

Scheme	Particulars	TLP Discount
Spread DP	12% over 68 months, 88% Lumpsum or Bank Financing	n/a

PROMO RF: **P25,000**

Frequently Asked Questions

What is Gold Residences?

Gold Residences is a premium residential condominium development located inside a master-planned community that is located across NAIA Terminal 1.

Where is Gold Residences?

Gold Residences is located along Ninoy Aquino Ave., Brgy. Sto. Niño, Parañaque City.

Who is the developer of Gold Residences?

Gold Residences is developed by Summerspring Development Corporation. It is a wholly owned subsidiary of SM Development Corporation, the leading developer of condominiums in the Central Business Districts of Metro Manila.

Accessibility

The project is accessible via Sucat Road and NAIA Terminal Expressway (Terminal 1 and 2 Exit). Public utility vehicles such as jeepneys and AUV vans ply along Ninoy Aquino Avenue. How many buildings will Gold Residences Phase 2 have? Gold Residences Phase 2 has 5 residential buildings with one common basement parking.

How many floor levels does Gold Residences Phase 2 have? The Project will have 15 physical floor levels

What are the amenities of Gold Residences Phase 2?

- Adult Pool
 Kid's Wadding Pool
 Kid's PLAYce
 Fitness Center
 Social Hall
- Central ParksEnclaved Gardens
- Jog Path
- Social Lounge

Frequently Asked Questions

What is the overall look of our lobbies?

Our Hotel-Like Lobbies with high-grade finishes, sculpted ceiling lights and design pieces will provide a grand and opulent sight while the bespoke furnishings will provide a very comfy feel.

Tower D – 855 units	Tower G – 698 units
Tower E – 935 units	Tower H - 796 units
Tower F – 1,038 units	

What are the available Tower facilities of Gold Residences Phase 2?

- 3 Passengers Elevator and 1 Service Elevator per Tower
- 24 hour Security System
- Automated Fire Sprinkler System
- Mail Room for each Tower
- Centralized Garbage Collection and Disposal System
- Standby Generator for Common Areas and Selected Residential Outlets
- Provision for Telcom and Cable Lines
- Wi-Fi Ready (selected areas)
- CCTV System
- Property Management

When is the project Completion date? July 2026

What are the back-up power?

- For common areas: 100% back-up power
- For residential units: 1 convenience outlet, 1 refrigerator outlet, 1 lighting outlet in living area

Nhat is ceiling height of the typical unit?

2.84m

That is the hallway or corridor width?

1.50m

What will be the ventilation type on typical residential floors? Windows are provided at the end of each hallways

Where is the garbage collection area located

Garbage room are located every floor with a centralized Material Recovery Room located at the basement area

Frequently Asked Questions

What is the recommended A/C capacity (provision only)?

- Window Type
- Split Type

How close is the project from the Airport?

- NAIA Terminal 1 ±338.5m
- NAIA Terminal 2 ±1.6km
- NAIA Terminal 3 ±2.3km
- NAIA Terminal 4 ±2.0km

Will unit combination be allowed?

Unit combination is subject for evaluation and approval of the Property Management upon unit turnover.

What is the parking measurement and parking ratio Parking is 2.5m x 5.0m and parking ratio is 1:6

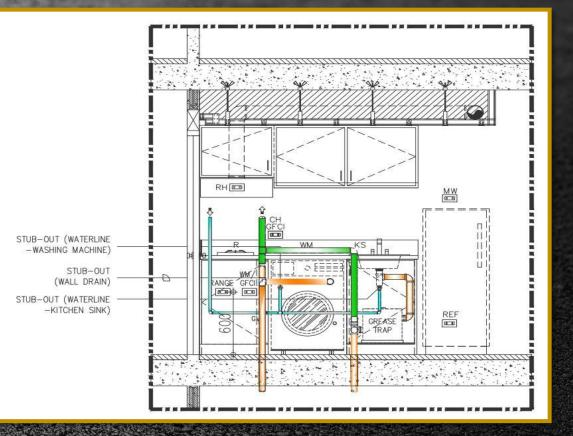
• Frequently Asked Questions

How to install the Front Load Washing Machine?

- Recommended washing machine is 7.0-7.5 kg with 850x600x550mm (WxHxD) dimension.
- Intended location for the front load washing machine is at the kitchen counter area. Below the countertop is a void space which can accommodate a commercially available front load washing machine.
- During installation, the installer may connect the water supply hose to the water point provision. The installer may also connect the drainage hose to the drainage provision.

How to extract the Front Load Washing Machine for Repair and Maintenance?

- The water and drainage hose need to be disconnected from the water and drainage points.
- When disconnected, the washing machine may be pulled out of the kitchen counter for repair and maintenance.



GOLDENCES