

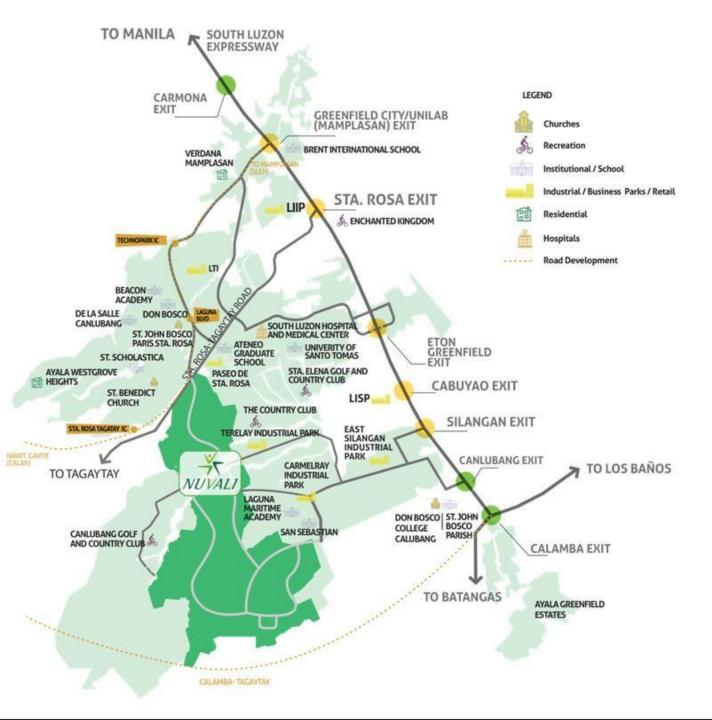


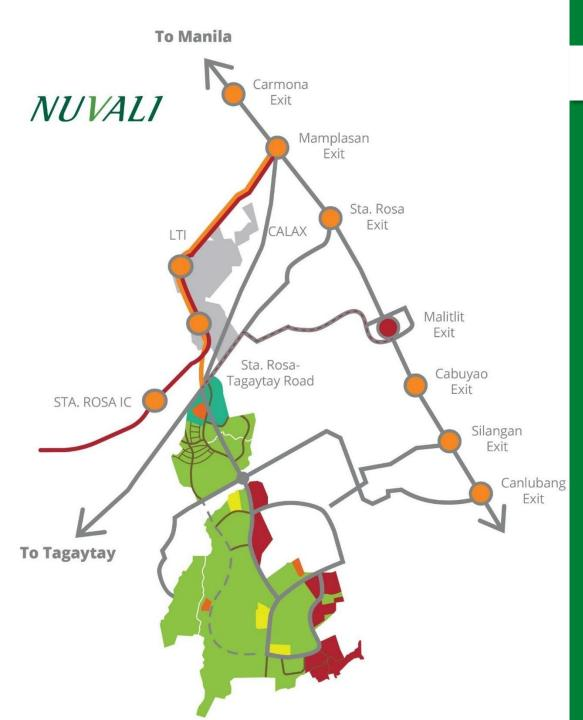


Ayala Land's largest development to date. It is **2,290-hectare** –twice the size of **Makati City!**

LOCATION

Accessible via South Luzon Expressway (SLEX) and Cavite-Laguna Expressway (CALAX)





DEVELOPMENT ACCESSIBILITY

FEW MINUTES AWAY FROM CITY CENTERS

- 60 mins | Makati City via SLEX (44KM)
- 60 mins | Bonifacio Global City via SLEX (44KM)
- 60 mins | Lipa City, Batangas via SLEX (49KM)
- 54 mins | NAIA Terminals via SLEX (42KM)
- 45 mins | Alabang via SLEX (27KM)
- 45 mins | Tagaytay City via Local Road (19KM)
- 20 mins |Sta. Rosa Exit via Local Road (7.4KM)
- 15 mins | Mamplasan Exit via CALAX (12KM)

CURRENT ACCESS

- South Luzon Expressway
- Cavite -Laguna Expressway (Initial Portion)
- Skyway Stage 3

FUTURE ACCESS

- Cavite Laguna Expressway
- NLEX SLEX Connector

COMMUNITY ESTABLISHMENTS



Evoliving Center



Lakeside Evozone



Monochrome Events place





Solenad 1



Solenad 2



COMMUNITY ESTABLISHMENTS



Seda NUVALI



S&R Shopping Center



QualiMed Hospital

EDUCATIONAL ESTABLISHMENTS

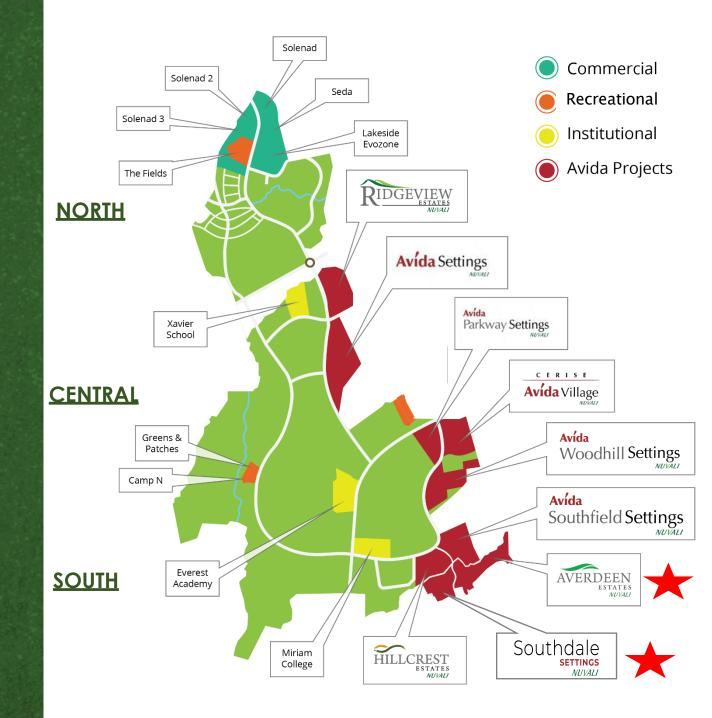






Avida

an AyalaLand company



PROJECT OVERVIEW





Southdale Settings NUVALI

Southdale Settings Total Land Area: 17.8 hectares Total Saleable Area: 9.8 hectares Total Residential Lots: 539 units Regular Lot Cut: 128 sqm Total House and Lot: 135 units (2022)Total Parks & Open Spaces: 1.3 hectare Total Amenity Area: 1 hectare Development & Full Q4 2025 Amenity Completion:

Turn-Over: January 2026

Southdale SETTINGS NUVALI



SCAN TO EXPERIENCE THE NEIGHBORHOOD





RELAXED LIVING EXPERIENCE

Designed to be walkable community with landscaped parks and open spaces.

SENSIBLE AMENITIES

THE PARTY OF

Adult and Kiddie Swimming Pools/ Basketball Court/ Play Equipment/ Clubhouse/

SENSIBLE AMENITIES

Adult and Kiddie Swimming Pools/ Basketball Court/ Play Equipment/ Clubhouse/

RELAXED LIVING EXPERIENCE

Designed to be a walkable community with landscaped parks and open spaces.



CELINE S2





52sqm
1 sqm
53 sqm
125 sqm



Ground Level



RORDER LINE

Second Level







Ground Level



Floor Area	67 sqm
Covered Porch Area	2 sqm
Total Useable Area	69 sqm
Minimum Lot Area	125 sqm







Floor Area	85 sqm
Covered Porch Area	3 sqm
Total Useable Area	88 sqm
Minimum Lot Area	138 sqm





ELAN S2 HOUSE MODELS



CELINE S2



MACY S2



TRISTA S2

FEATURES:

- High floor to ceiling height
- Provision of larger window
- T&B at 2ND Floor (Celine S2)
- Very open to expandability
- Timeless look: Clean lines and basic forms
- Warm feel: Neutral colors, subtle details and texture
- Practical, easy to maintain
- Highly functional
- o "Maaliwalas"



INTERIM HOUSE MODEL UNITS

Location: Avida Woodhill Settings Nuvali Status: On-going Refurbishment Opening: July 1, 2022

Tripping Guidelines:

Endorse the following details to your SOA at least
1-2 days before the tripping schedule

- Name of Visitor/s (Seller & Guest)
- Vehicle Details
- Date and Time

GET A COPY OF OUR NUVALI PROJECT PRESENTATION MATERIAL & TRIPPING VIDEO

Q

an AyalaLand company

Avida Residential Properties: NUVALI pages: 1 / 30



€ X

https://online.flippingbook.com/view/129404036/